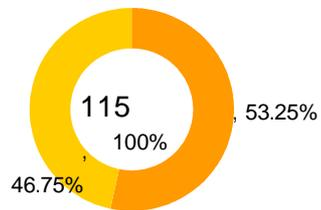
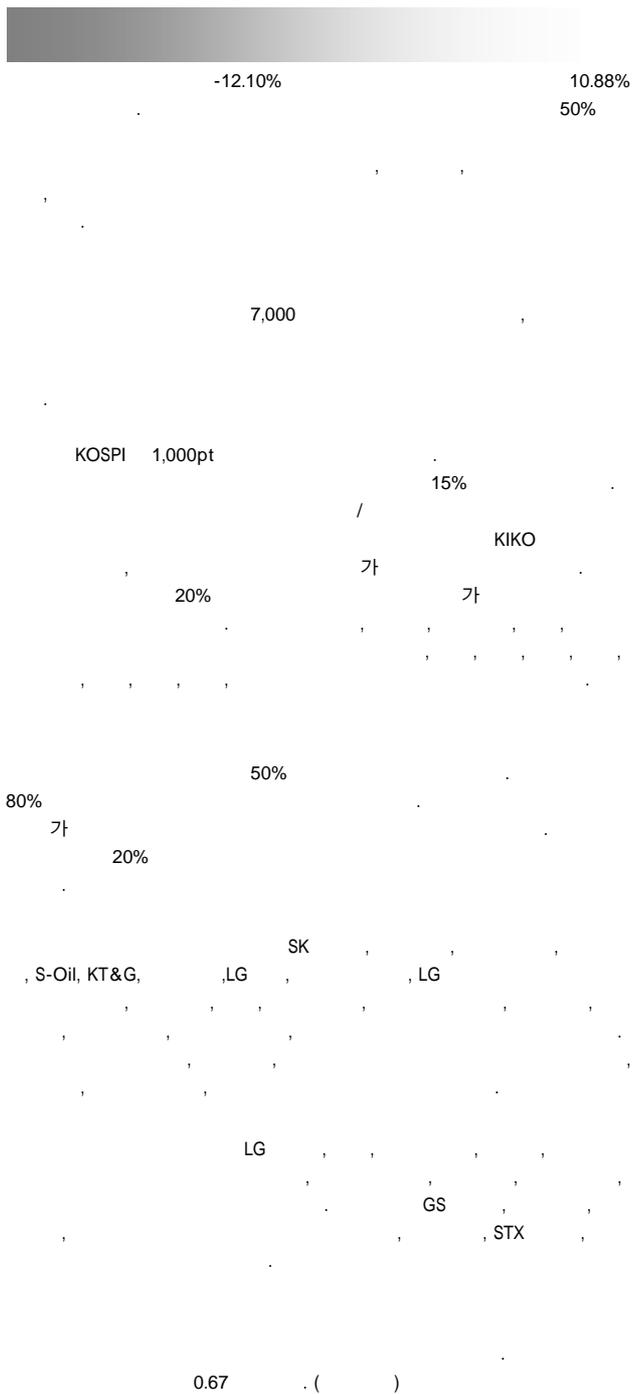
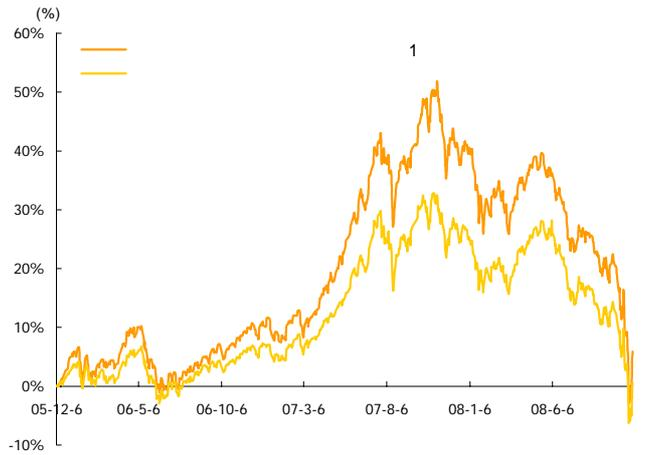


Fund Facts

- 50%
- 80% (가 가)
- 20%
- 2005.12.07
- 115
- 1% + 1.3%

| | 1 | 3 | 6 | 1 | | |
|---------|-------|---------|---------|---------|---------|-------|
| | 1 | -12.10% | -16.56% | -23.25% | -29.52% | 5.88% |
| | | -10.88% | -13.94% | -17.96% | -19.62% | 0.55% |
| | | -1.22% | -2.62% | -5.29% | -9.89% | 5.33% |
| : KOSPI | *50%+ | | (1~2) | | *50% | |

(2005.12.06~2008.10.31)



- () ()
- | | | | |
|-----------|-----------|---|---------|
| 01. | 11. S-Oil | (| 32.79%) |
| 02. POSCO | 12. LG | | |
| 03. | 13. KB | | |
| 04. SK | 14. LG | | |
| 05. LG | 15. | | |
| 06. | 16. | | |
| 07. 2 B | 17. | | |
| 08. KT | 18. | | |
| 09. KT&G | 19. | | |
| 10. 가 | 20. NHN | | |

- () ()
- | | | | | | |
|-----|-------------|-----|-----------|---|---------|
| 01. | 0550-1709 | 03. | 0575-1012 | (| 43.40%) |
| 02. | 44-2-546-28 | | | | |